COURSEWARE

PRINCE2® 2017 Edition Foundation

Courseware - English





Colofon

Title: PRINCE2® 2017 Edition Foundation Courseware - English

Authors: Douwe Brolsma & Mark Kouwenhoven

Publisher: Van Haren Publishing, Zaltbommel

ISBN Hard copy: 978 94 018 0227 7

Edition: First edition, first print, September 2017

Design: Van Haren Publishing, Zaltbommel

Copyright: ©Van Haren Publishing 2017

For further information about Van Haren Publishing please e-mail us at: info@vanharen.net

All rights reserved. No part of this publication may be reproduced in any form by print, photo print, microfilm or any other means without written permission by the publisher.

Although this publication has been composed with much care, neither author, nor editor, nor publisher can accept any liability for damage caused by possible errors and/or incompleteness in this publication.

This material contains diagrams and tekst information based upon: The Managing Successful Projects with PRINCE2® manual 2017

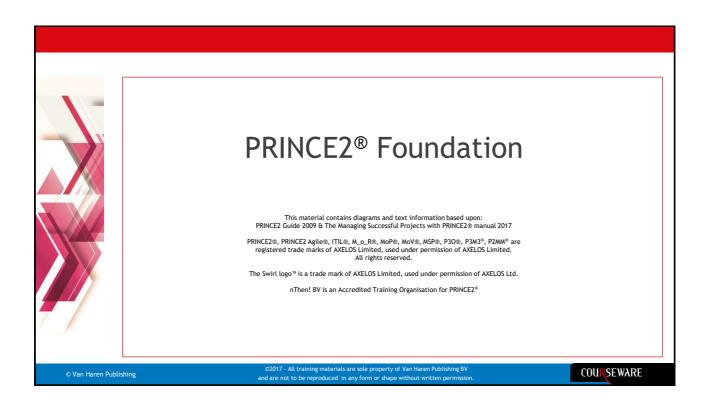
PRINCE2® is a Registered Trademarks of AXELOS Limited, used under permission of AXELOS Ltd All rights reserved

The Swirl logo is a trade mark of AXELOS Limited,

Content table

Program Day 1	r This number is a reference to the sheet	5
Program Day 2	<u> </u>	6
PRINCE2® Foundation PowerPoint slides Day 1 Introduction to PRINCE2® 2017 (5)		7 7
Principles of PRINCE2® (11)		10
The Themes of PRINCE2® (14)		11
Theme Business Case (18)		13
Theme Organization (24)		16
Pre-project stage: Starting Up and Initiating a Project	t (33)	21
Theme Quality (48)		28
The Theme Plans and the Product based Planning te	chnique (59)	34
PRINCE2® Foundation PowerPoint slides Day 2 (73)		41
Recap day 1 (74)		41
Theme Risk (M_o_R [®]) (75)		42
Controlling a Stage, Managing Product delivery and	manage a Stage Boundary (88)	48
Theme Change (93)		51
Theme Progress (103)		56
Managing a Stage Boundary (110)		59
Closing a Project (113)		61
Directing a Project (117)		63
Tailoring PRINCE2® (120)		64
Assignments		69
Assignment 'Business Case'		69
Assignment 'Organization'		71
Assignment 'Project Brief'		73
Assignment 'Recap 4 * 7'		75
Assignment 'Product Based Planning'		76
Assignment 'Risk Workshop'		79
Assignment 'Change Request'		81
Assignment 'Quality Review'		83

PRINCE2® candidate Syllabus	85
Additional Online Exam training	90
PRINCE2®:2017 Foundation Examination Sample paper 1	91
PRINCE2®:2017 Foundation Examination Sample paper 1 Answers and rationales	108
PRINCE2®:2017 Foundation Examination Sample paper 2	127
PRINCE2®:2017 Foundation Examination Sample paper 2 Answers and rationales	145
PRINCE2®:2009 Foundation Examination Sample paper 3	166
PRINCE2®:2009 Foundation Examination Sample paper 3 Answers and rationales	186
PRINCE2®:2009 Foundation Examination Sample paper 4	205
PRINCE2®:2009 Foundation Examination Sample paper 4 Answers and rationales	226



Program Day 1 Introduction to PRINCE2® 2017 5 Principles of PRINCE2® 11 The Themes of PRINCE2® 14 Theme Business Case 18 24 Theme Organization Pre-project stage: Starting Up and Initiating a Project 33 Theme Quality 48 The Theme Plans and the Product based Planning technique 59 **Preparation** Read and make practice exams

PRINCE2® 2017 Edition Foundation Courseware - English

Program Day 2	
Day 2	73
Recap day 1	74
Theme Risk (M_o_R®) Controlling a Stage, Managing Product delivery and manage	75
a Stage Boundary	88
Theme Change	93
Theme Progress	103
Managing a Stage Boundary	110
Closing a Project	113
Directing a Project	117
Tailoring PRINCE2®	120
© Van Haren Publishing	3



Getting acquainted

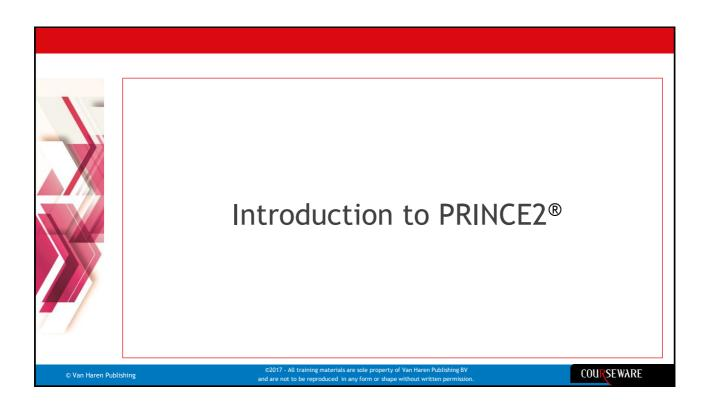


- Introductions and learning objectives
- Way of working during the training course
- Agenda

© Van Haren Publishing

4

PRINCE2® 2017 Edition Foundation Courseware - English





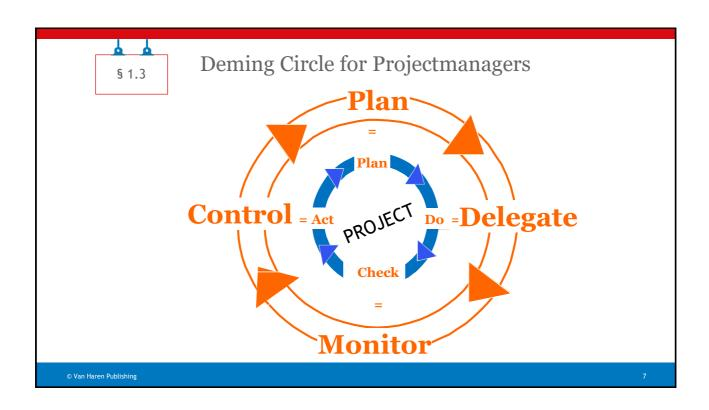
Why do we need a project?

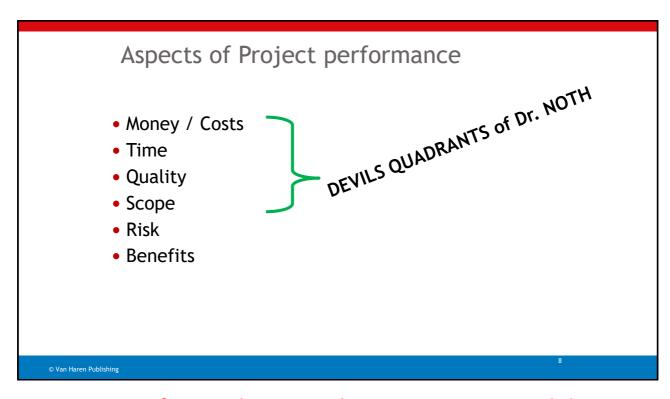
- It's a change
- It's temporary
- It's multi disciplinary
- It's unique
- It's uncertain
- Definition: PRINCE2 project = A temporary organization that is created for the purpose of delivering one or more business products according to an agreed business case.

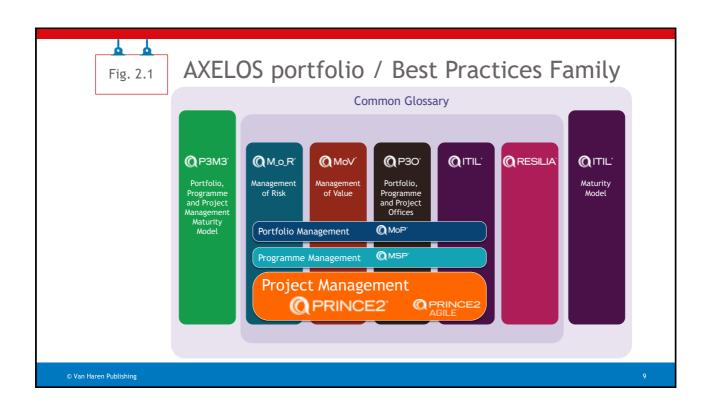
© Van Haren Publishing

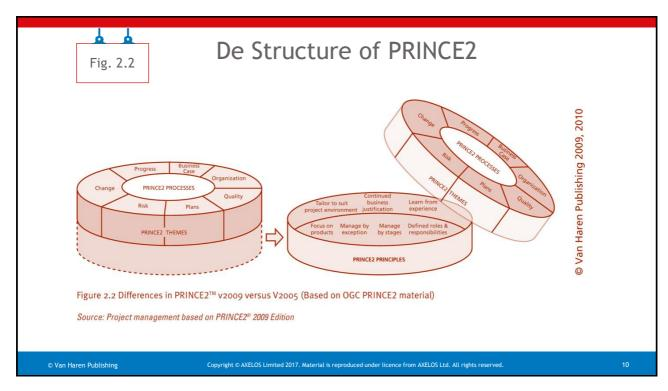
6

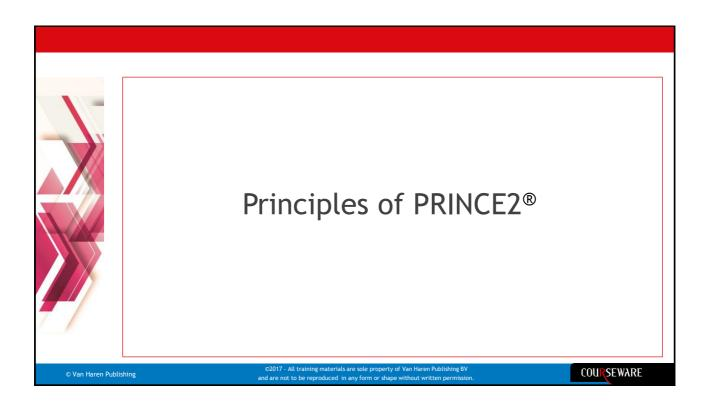
PRINCE2® 2017 Edition Foundation Courseware - English













The 7 Principles

- 1. Continued Business Justification
- 2. Learn from experience
- 3. Defined roles and Responsibilities
- 4. Manage by Stage
- 5. Manage by Exception
- 6. Focus on products
- 7. Tailor to suit the project environment

© Van Haren Publishing

12

PRINCE2® 2017 Edition Foundation Courseware - English

The 7 Processes of PRINCE2

- 1. Starting Up a project
- 2. Initiating a Project
- 3. Directing a Project
- 4. Controlling a Stage
- 5. Managing Product delivery
- 6. managing Stage Boundaries
- 7. Closing a Project

© Van Haren Publishing

13

The Themes of PRINCE2 O Van Haren Publishing COUL SEWARE OVer Haren Publishing COUL SEWARE

PRINCE2® 2017 Edition Foundation Courseware - English



The 7 Themes

- Business Case
- Organization
- Quality
- Plans
- Risk
- Change
- Progress

© Van Haren Publishing

15

Tailoring is concerned with the appropriate use of PRINCE2

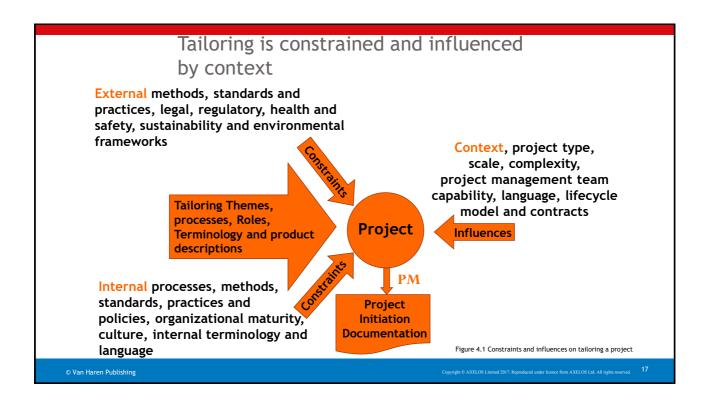
The following aspects of PRINCE2®may be tailored:

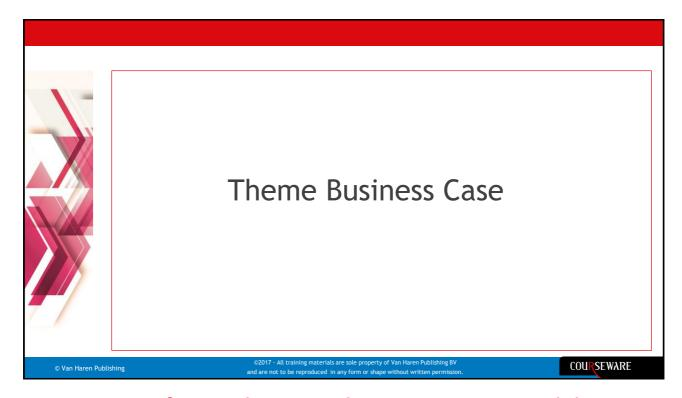
- Processes may be combined or adapted (e.g. by adding or combining activities).
- Themes can be applied using techniques that are appropriate to the project.
- Roles may be combined or split, provided that accountability is maintained and there are no conflicts of interest. See section 7.2.1.10 for restrictions.
- Management products may be combined or split into any number of documents or data sources. They will often take the form of formal documents, or slide decks, wall charts or data held on IT systems.
- Terminology may be changed to suit other standards or policies, provided it is applied consistently

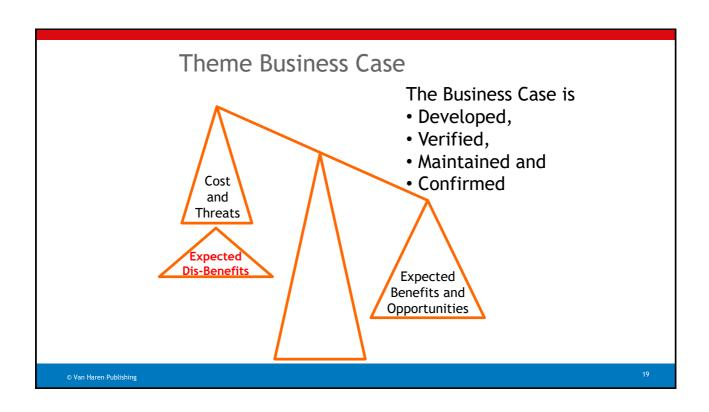
© Van Haren Publishing

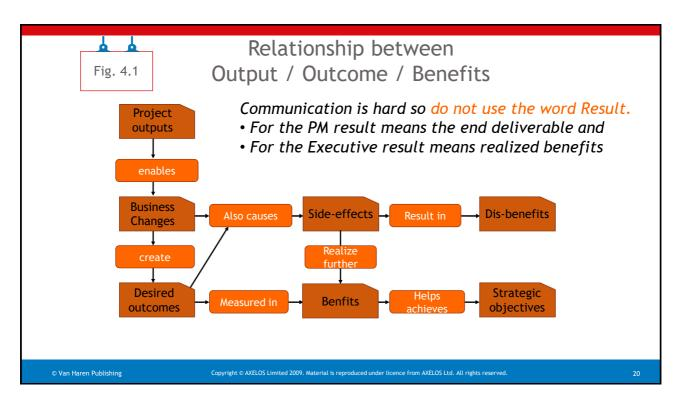
16

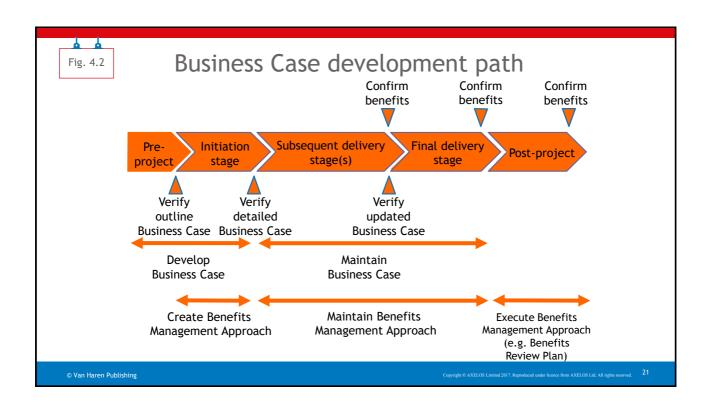
PRINCE2® 2017 Edition Foundation Courseware - English

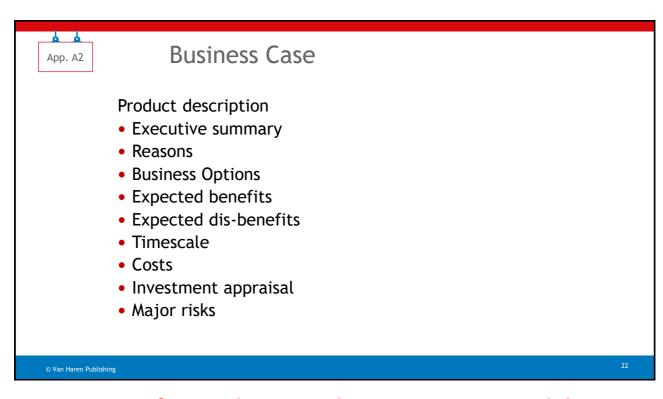












Minimum Requirement of using the BC

To be following PRINCE2, a project must, as a minimum:

- Create and maintain a business justification for the project; usually a business case
- Review and update the business justification in response to decisions and events that might impact desirability, viability or achievability of the project
- Define the management actions that will be put in place to ensure that the project's outcomes are achieved
 - and confirm that the project's benefits are realized
- Define and document the roles and responsibilities for the business case and benefits management

© Van Haren Publishing

23

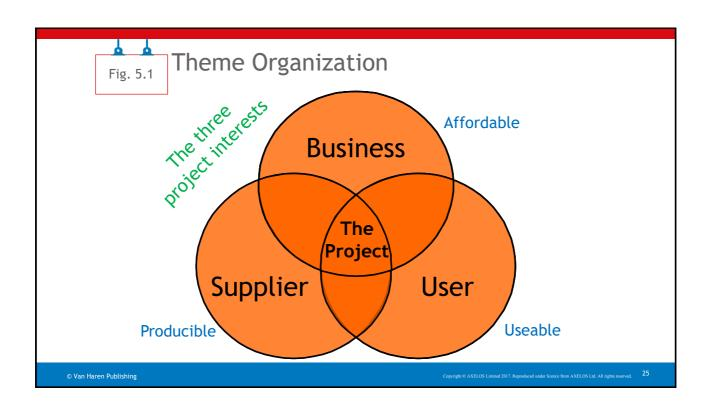


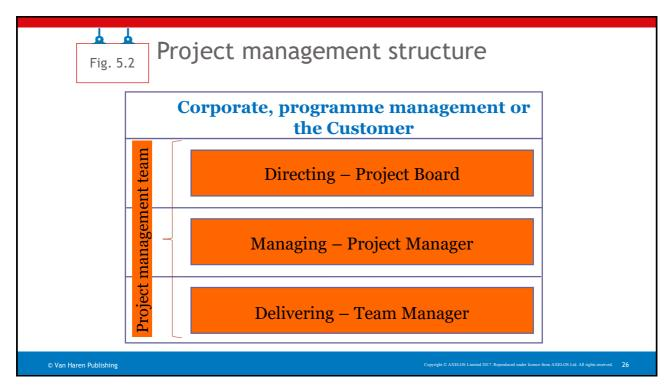
Theme Organization

© Van Haren Publishing

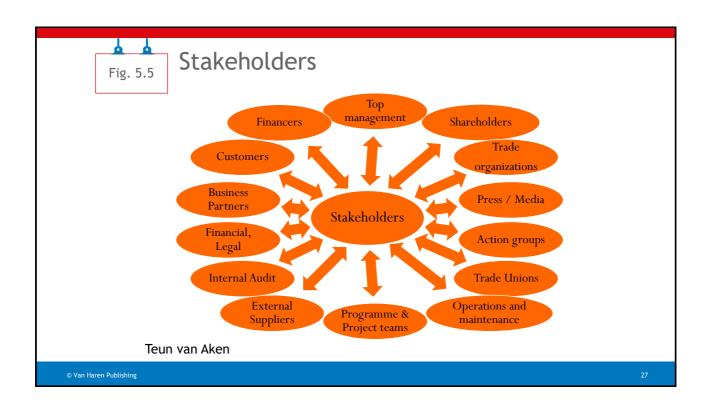
COURSEWARE

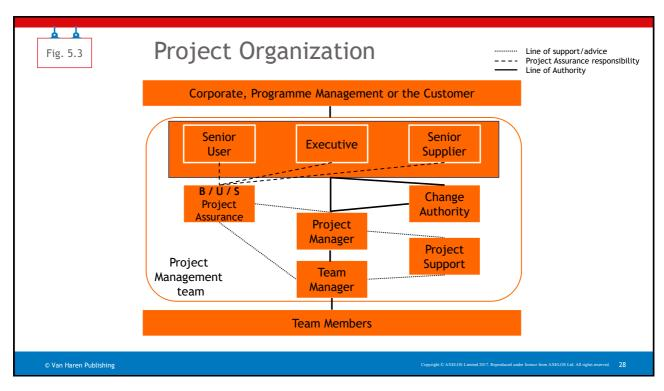
PRINCE2® 2017 Edition Foundation Courseware - English



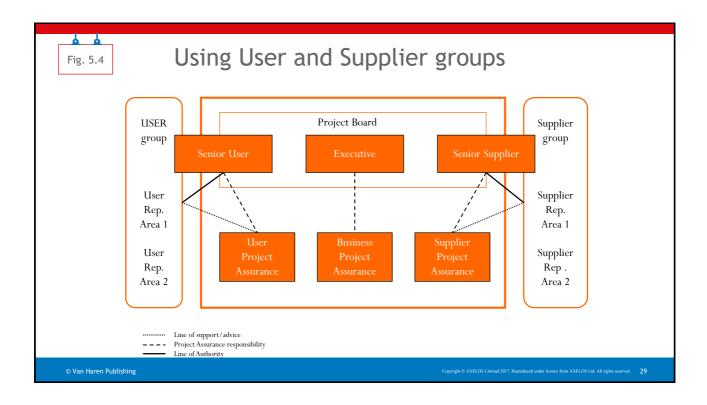


PRINCE2® 2017 Edition Foundation Courseware - English





PRINCE2® 2017 Edition Foundation Courseware - English



Project Board

Key characteristics

- Authority (decision power)
- Credibility
- Ability to delegate
- Availability

© Van Haren Publishing

30

PRINCE2® 2017 Edition Foundation Courseware - English

Minimum Requirement of using the PRINCE2®Organization

To be following PRINCE2, a project must, as a minimum:

- Define its organization structure and roles. ensure that all responsibilities in PRINCE2's role descriptions are fulfilled
- Document the rules for delegating change authority responsibilities, if required
- Define its approach to communicating and engaging with stakeholders.

© Van Haren Publishing

31

PRINCE2® requires two products

- PID In the context of the organization theme, this
 provides the single source of reference for how the
 project is to be managed. The PID sets out the project
 management team structure and roles. Appendix A
 (sections A.20)
- Communication management approach This describes the means and frequency of communication to stakeholders both internal and external to the project. Appendix A (sections A.5)

Both these products should be created during the Initiating a Project process

© Van Haren Publishins

32

PRINCE2® 2017 Edition Foundation Courseware - English