COURSEWARE

COURSEWARE BASED ON THE TOGAF® STANDARD VERSION 9.2 FOUNDATION (LEVEL I) BY VAN HAREN PUBLISHING



Copyright protected. Use is for Single Users only via a VHP Approved License. For information and printed versions please see www.vanharen.net

Courseware based on The TOGAF[®] Standard, Version 9.2 - Foundation (Level 1)

Copyright protected. Use is for Single Users only via a VHP Approved License. For information and printed versions please see www.vanharen.net

Colophon

Title:	Courseware based on The TOGAF [®] Standard, Version 9.2 - Foundation (Level 1)
Authors:	Van Haren Learning Solutions A.O
Publisher:	Van Haren Publishing, 's-Hertogenbosch
ISBN Hard Copy:	9789401805247
Edition:	First edition, first print, May 2018
	Second edition, first print December 2018
	Third edition, first print September 2019
Design:	Van Haren Publishing, 's Hertogenbosch
Copyright:	© Van Haren Publishing 2019
	For further information about Van Haren Publishing please e-mail us at: <u>info@vanharen.net</u> or visit our website: <u>www.vanharen.net</u>

All rights reserved. No part of this publication may be reproduced, distributed, stored in a data processing system or Published in any form by print, photocopy or any other means whatsoever without the prior written Consent of the authors and publisher.

This material contains diagrams and text Information based upon: TOGAF[®] is a TradeMark of The Open Group. ArchiMate[®], DirecNet[®], Jericho Forum[®], Making Standards Work[®], OpenPegasus[®], The Open Group[®], TOGAF[®], and UNIX[®] are registered trademarks and Boundaryless Information FlowTM, Dependability Through AssurednessTM, FACETM, Open Platform 3.0TM, and The Open Group Certification MarkTM are trademarks of The Open Group.

BPMNTM and Business Process Modeling NotationTM are trademarks of the Object Management Group (OMG).

All other brand, company, and product names are used for identification purposes only and may be trademarks that are the sole property of their respective owners.

In the event of any discrepancy between text in this Study Guide and the official TOGAF documentation, the TOGAF documentation remains the authoritative version for certification, testing by examination, and other purposes. The official TOGAF documentation can be obtained online at <u>www.opengroup.org/togaf</u>.

About the Courseware

The Courseware was created by experts from the industry who served as the author(s) for this publication. The input for the material is based on existing publications and the experience and expertise of the author(s). The material has been revised by trainers who also have experience working with the material. Close attention was also paid to the key learning points to ensure what needs to be mastered.

The objective of the courseware is to provide maximum support to the trainer and to the student, during his or her training. The material has a modular structure and according to the author(s) has the highest success rate should the student opt for examination. The Courseware is also accredited for this reason, wherever applicable.

In order to satisfy the requirements for accreditation the material must meet certain quality standards. The structure, the use of certain terms, diagrams and references are all part of this accreditation. Additionally, the material must be made available to each student in order to obtain full accreditation. To optimally support the trainer and the participant of the training assignments, practice exams and results are provided with the material.

Direct reference to advised literature is also regularly covered in the sheets so that students can find additional information concerning a particular topic. The decision to leave out notes pages from the Courseware was to encourage students to take notes throughout the material.

Although the courseware is complete, the possibility that the trainer deviates from the structure of the sheets or chooses to not refer to all the sheets or commands does exist. The student always has the possibility to cover these topics and go through them on their own time. It is recommended to follow the structure of the courseware and publications for maximum exam preparation.

The courseware and the recommended literature are the perfect combination to learn and understand the theory.

The Open Group Publications available from Van Haren Publishing

The TOGAF Series:

The TOGAF[®] Standard, Version 9.2 The TOGAF[®] Standard Version 9.2 – A Pocket Guide TOGAF[®] 9 Foundation Study Guide, 4th Edition TOGAF[®] 9 Certified Study Guide, 4th Edition

The Open Group Series:

The IT4ITTM Reference Architecture, Version 2.1 IT4ITTM for Managing the Business of IT – A Management Guide IT4ITTM Foundation Study Guide, 2nd edition The IT4ITTM Reference Architecture, Version 2.1 – A Pocket Guide Cloud Computing for Business – The Open Group Guide ArchiMate[®] 3.0.1 – A Pocket Guide ArchiMate[®] 2 Certification – Study Guide ArchiMate[®] 3.0.1 Specification

The Open Group Security Series:

O-TTPS - A Management Guide Open Information Security Management Maturity Model (O-ISM3) Open Enterprise Security Architecture (O-ESA) Risk Management – The Open Group Guide The Open FAIR[™] Body of Knowledge – A Pocket Guide

All titles are available to purchase from: www.vanharen.net and also many international and online distributors.

Self-Reflection of understanding Diagram

'What you do not measure, you cannot control." – Tom Peters

Fill in this diagram to self-evaluate your understanding of the material. This is an evaluation of how well you know the material and how well you understand it. In order to pass the exam successfully you should be aiming to reach the higher end of Level 3. If you really want to become a pro, then you should be aiming for Level 4. Your overall level of understanding will naturally follow the learning curve. So, it's important to keep track of where you are at each point of the training and address any areas of difficulty.

Based on where you are within the Self-Reflection of Understanding diagram you can evaluate the progress of your own training.

Before Training (Pre- knowledge)	Training Part 1 (1st Half)	Training Part 2 (2nd Half)	After studying / reading the book	After exercises and the Practice exam
				V I
				;
				/
				🖉 Ready for
				the exam!
			et the second	
	Training (Pre-	TrainingPart 1 (1st(Pre-Half)	TrainingPart 1 (1stPart 2(Pre-Half)(2nd	TrainingPart 1 (1stPart 2studying /(Pre-Half)(2ndreading the

(Self-Reflection of Understanding Diagram)

Write down the problem areas that you are still having difficulty with so that you can consolidate them yourself, or with your trainer. After you have had a look at these, then you should evaluate to see if you now have a better understanding of where you actually are on the learning curve.

Troubleshooting

	Problem areas:	Topic:
Part 1		
Part 2		
You have gone		
through the book		
and studied.		
You have answered		
the questions and		
done the practice		
exam.		

Other publications by Van Haren Publishing

Van Haren Publishing (VHP) specializes in titles on Best Practices, methods and standards within four domains:

- IT and IT Management
- Architecture (Enterprise and IT)
- Business Management and
- Project Management

Van Haren Publishing is also publishing on behalf of leading organizations and companies: ASLBISL Foundation, BRMI, CA, Centre Henri Tudor, Gaming Works, IACCM, IAOP, IFDC, Innovation Value Institute, IPMA-NL, ITSqc, NAF, KNVI, PMI-NL, PON, The Open Group, The SOX Institute.

Topics are (per domain):

IT and IT Management ABC of ICT ASL [®]	Enterprise Architecture ArchiMate [®] GEA [®]	Project Management A4-Projectmanagement DSDM/Atern
CATS CM [®]	Novius Architectuur	ICB / NCB
CMMI®	Methode	ISO 21500
COBIT [*]	TOGAF®	MINCE®
e-CF		M_o_R [®]
ISO/IEC 20000	Business Management	MSP [®]
ISO/IEC 27001/27002	BABOK® Guide	P3O [®]
ISPL	BiSL® and BiSL® Next	PMBOK [®] Guide
IT4IT [®]	BRMBOK TM	Praxis®
IT-CMF TM	BTF	PRINCE2 [®]
IT Service CMM	EFQM	
ITIL®	eSCM	
MOF	IACCM	
MSF	ISA-95	
SABSA	ISO 9000/9001	
SAF	OPBOK	
SIAM TM	SixSigma	
TRIM	SOX	
VeriSM TM	SqEME [®]	

For the latest information on VHP publications, visit our website: www.vanharen.net.




Table of content

TOGAF Foundation – (Level 1, 2 days)

Intro, Core Concepts and Definitions	(9)	14
The 6 parts of the TOGAF Book	(36)	27
Part IV, ACF, BUILDING BLOCKS	(83)	51
Part V, Enterprise Continuum		
Architecture Repository	(95)	57
Part V, Enterprise Continuum and Tools		
Chap 35 Enterprise Continuum	(100)	59
Chap 38 Tools	(103)	61
Part IV Architecture Content Framework	(112)	65
Chap 31 Architecture artefacts	(124)	71
Part III Guidelines & Techniques		
Chap 20 Architecture principles	(135)	77
Part VI TRM & III-RM		
TOGAF [®] LIBRARY: Technical Reference Model	(143)	81
TOGAF® LIBRARY: III-RM	(150)	84
Part VII Architecture Capability Framework		
Chap 40 Architecture Governance	(155)	87
TOGAF [®] Library Business Scenarios	(174)	96
Part III Guidelines and Techniques		
Chap 28 Capability Based planning	(179)	99
Chap 26 Business transformation readiness assessment	(182)	100
Chap 23 Gap analysis	(186)	102
Chap 25 Interoperability requirements	(190)	104
Chap 27 Risk management	(196)	107

Examination papers Questions


Paper 1 Questions (1-40)	111
Paper 2 Questions (41-80)	124

Examination papers Answers

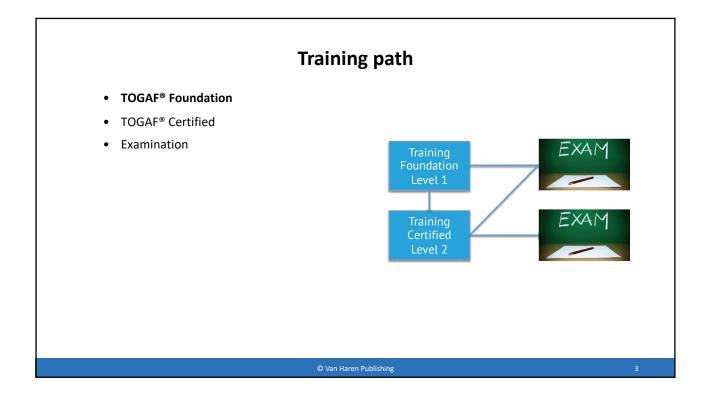
Paper 1 Answers	136
Paper 2 Answers	142

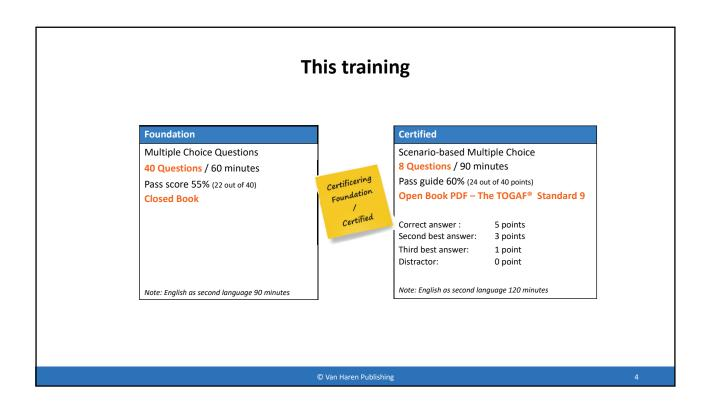
TOGAF 9 Foundation Syllabus

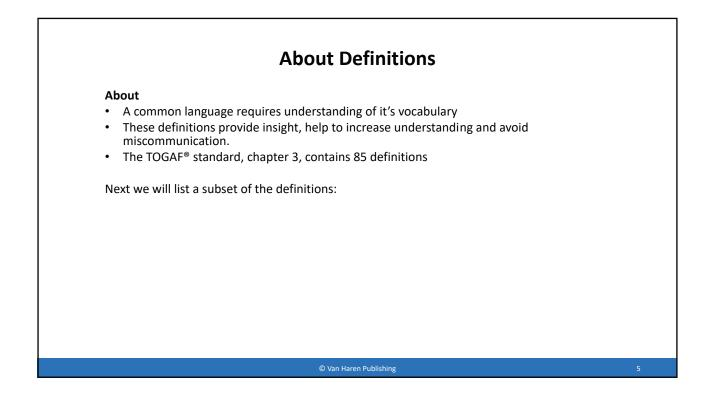
Basic Concepts	149
Core Concepts	150
General Definitions	150
Introduction to the ADM	152
Enterprise Continuum and Tools	153
ADM Phases (Level 1)	155
ADM Guidelines and Techniques	156
Architecture Governance (Level 1)	157
Architecture Views, Viewpoints, and Stakeholders	158
Building Blocks	158
ADM Deliverables	159
TOGAF Reference Models (Level 1)	160
TOGAF Certification Program	160
Key glossary of deninitions	161

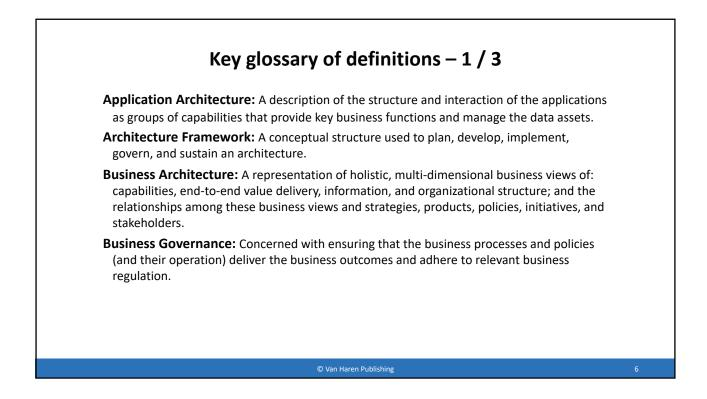


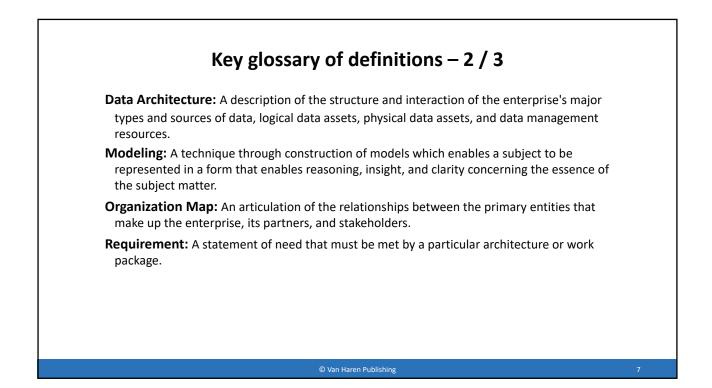


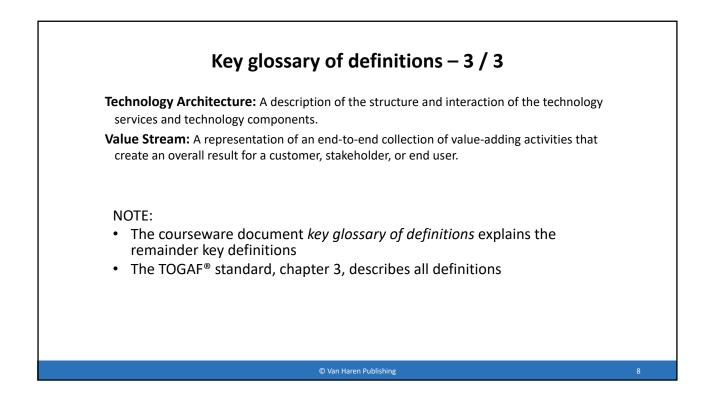





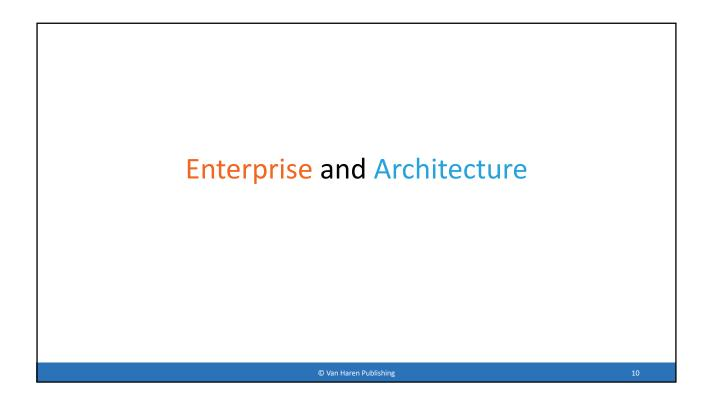


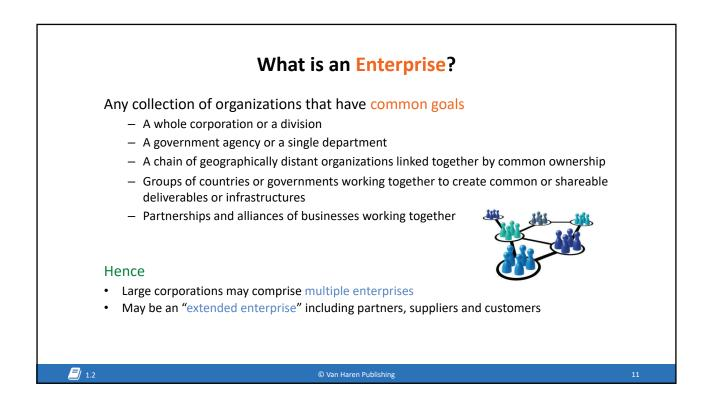


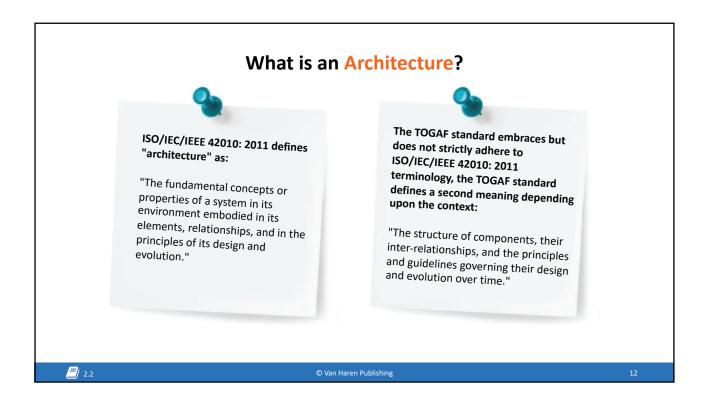


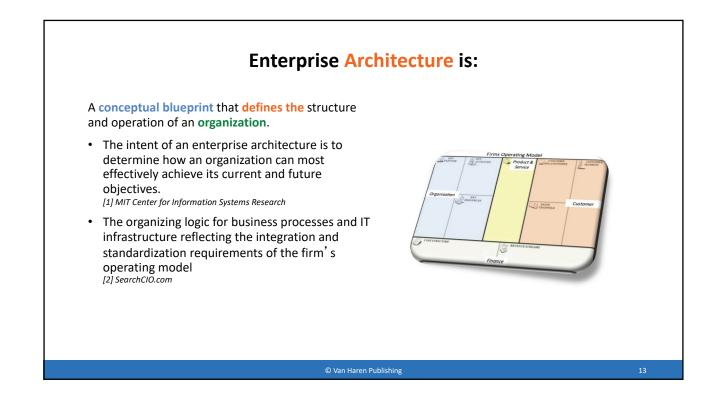


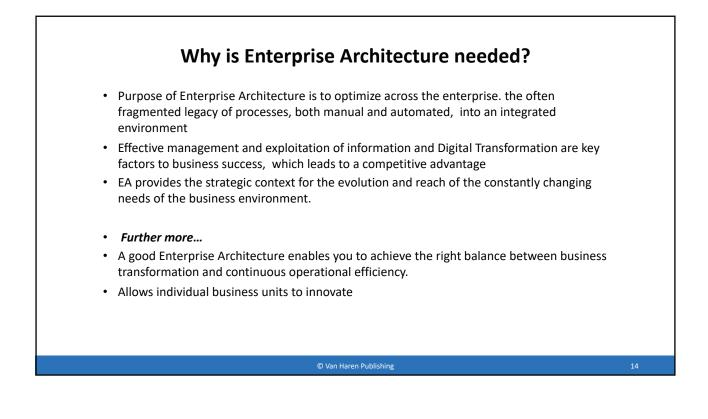


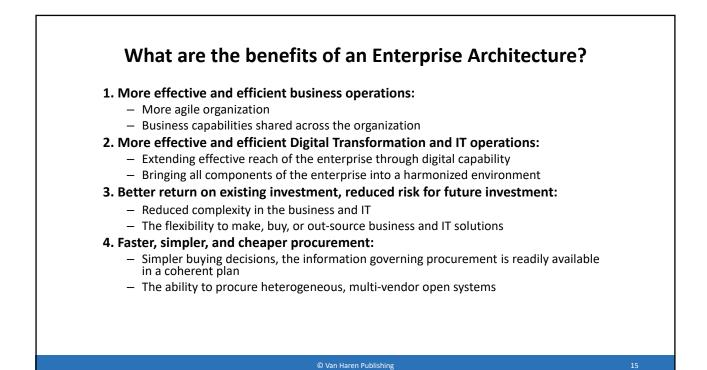












Scoping E	Enterprise Architecture
------------------	-------------------------

Reasons for scoping:

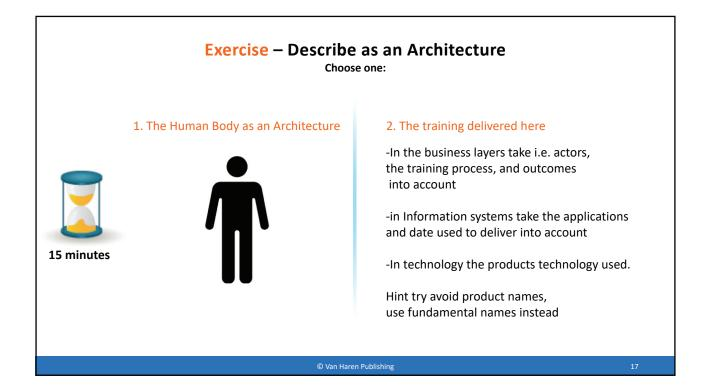
- The authority of the organization creating the architectures
- The objectives and stakeholders concerns addressed
- The availability of people, finances and resources

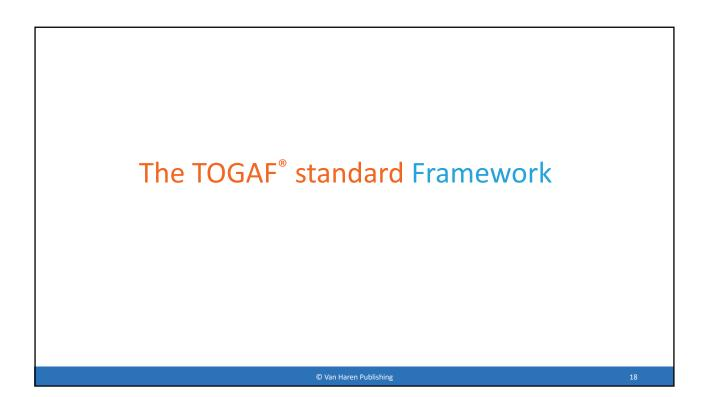
Dimensions for scoping:


- Breadth
- Depth
- Time horizon
- Architecture domains

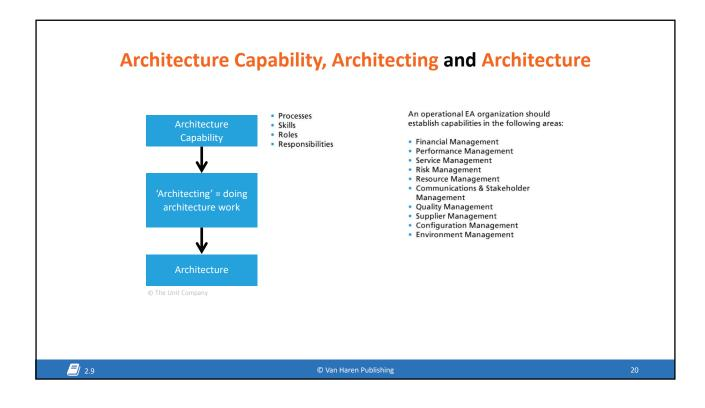
© Van Haren Publishing

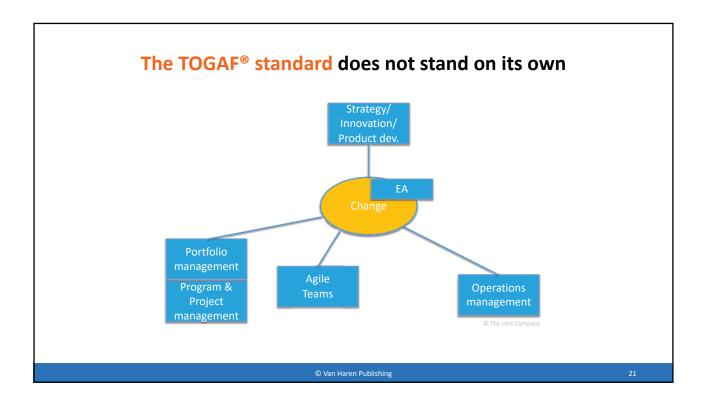
16

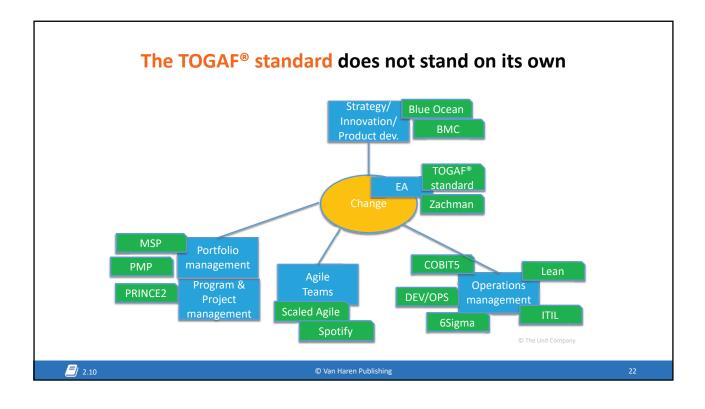












© Van Haren Publishing

Copyright protected. Use is for Single Users only via a VHP Approved License. For information and printed versions please see www.vanharen.net

